

India's Number 1 Education App

BIOLOGY

BOOKS - NCERT BIOLOGY (HINGLISH)

CELL CYCLE AND CELL DIVISION

Multiple Choice Question

1. Meiosis in diploid organisms results in

A. production of gametes

B. reduction in the number of

chromosomes

C. introduction of variation

D. All of the above

Answer: D

Watch Video Solution

2. At which stage of meiosis does the genetic constitution of gametes is finally decided?

- A. Metaphase-I
- B. Anaphase-II
- C. Metaphase-II
- D. Anaphase-I

Answer: D



3. Meiosis occurs in organisms during

A. sexual reproduction

B. vegetative reproduction

C. Both (a) and (b)

D. None of these

Answer:

Watch Video Solution

4. During anaphase I of meiosis

A. homologous chromosomes separate

B. non-homologous

chromosomes

separate

C. sister chromatids separate

D. non -sister chromatids separate

Answer: A

Watch Video Solution

5. Mitosis is characterised by

A. reduction division

B. equal division

C. Both (a) and (b)

D. pairing of homologous chromosomes

Answer:

Watch Video Solution

6. A bivalent of meiosis i consists of

A. two chromatids and one centromere

B. two chromatids and two centromeres

C. four chromatids and two centromeres

D. four chromatids and four centromeres

Answer:



7. Cells which are not dividing are likely to be

at

A. G_1

$\mathsf{B.}\,G_2$

 $\mathsf{C}.\,G_0$

D. S-phase

Answer:



8. Which of the events listed below is not

observed ruing mitosis?

A. chromatin condensation

B. Movement of centrioles to opposite

poles

C. Appearance of chromosomes with two

chromsome joined together at the

centromere

D. Crossing over

Answer:

9. Identify the wrong statement about meiosis.

- A. Pairing of homologous chromosomers
- B. Four haploid cells are formed
- C. At the end of meiosis the number of

chromosomes are reduced to half

D. Two cycle of DNA replication occurs.

Answer:

10. Select the correct statement about G_1 phase.

A. cell is metabolically inactive

B. DNA in the cell does not replicate

C. it is not a phase of synthesis of

macromolecules

D. cell stops growing.

Answer:

1. Between a prokaryote and a eukaryote,

which cell has a shorter cell division time ?

> Watch Video Solution

2. Which of the phases of cell cycle is of

longest duration ?

3. Name a stain commonly used to colour

chromosomes.



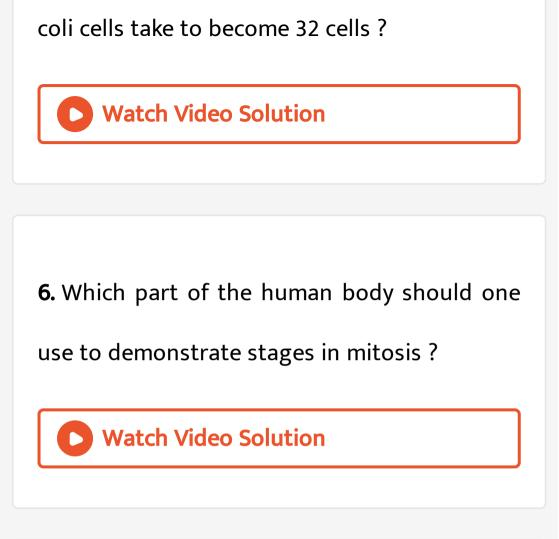
4. Which tissue of animals and plants exhibits

meiosis?

Watch Video Solution

5. Given that the average duplication time of E.

coli is 20 minutes, how much time will two E.

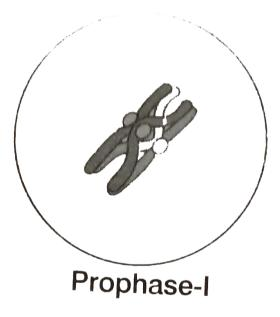


7. What attributes does a chromatid requires

to be classified as a chromosome ?



8. The diagram shows a bivalent at prophase -I of meiosis. Which of the four chromatids can cross over ?





9. If a tissue has at a given time 1024 cells, how many cycles of mitosis had the original parental single cell undergone ?



10. An anther has 1200 pollen grains. How many pollen mother cells must have been there to produce them ?



11. At what stage of cell cycle does DNA

synthesis take place ?



12. It is said that the one cycle of cell divisionin human cells (eukaryotic cell) takes 24 hours.Which phase of the cycle, do you thinkoccupies the maximum part of cell cycle ?

13. It is oberved that heart cells do not exhibit cell division. Such cells do not divide further and exit... Phase to enter an inactive stage called.... of cell cycle. Fill in the blanks

Watch Video Solution

14. In which phase of meiosis are the following formed ? Choose the answers from hint points given below.

(a) Synaptonemal complex

(b) Recombination nodules

(c) Appearance/activation of enzyme recombinase....

(d) Termination of chiasmata.... (e) Interkinesis....

(f) formation of dyad of cells....

Hint (a) Zygotene, (b) Pachytene,

(c) Pachytene, (d) Diakinesis,

(e) After Telophase-I/before prophase of

meosis-II,

(f) Telophase-I/after meiosis-I

1. State the role of centrioles other than

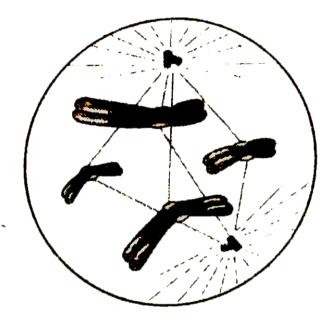
spindle formation.

Watch Video Solution

2. Mitochondria and plastids have their own DNA (genetic material). What is known about their fate during division like mitosis ?

3. Label the diagram and also determine the

stage at which this structure visible.





4. A cell has 32 chromosomes. It undergoes mitotic division. What will be the chromosme number (n) during metaphase ? What would be the DNA content (C) during anaphase ?



5. While examining the mitotic stage in a tissue, one finds some cells with 16 chromosomes and some with 32 chromosomes. What possible reasons could

you assign to this difference in chromosomer number. Do you think cells with 16 chromosomes could have arisen from cells with 32 chromosomes or vice-versa ?

View Text Solution

6. The following events occur during the various phases of the cell cycle. Name the phase against each of the events.
(a) Disintegration of nuclear membrane.....

(b) Appearance of nucleolus.....

(c) Division of centromere

(d) Replication of DNA...



7. Mitosis result in producing two cell which are similar to each other. What would be the consequence if each of the following irregularities occur during mistosis ?
(a) Nuclear membrane fails to disintegrate
(b) Duplication of DNA does not occur



(d) Cytokinesis does not occur



8. Both unicellular and multicellular organisms

undergo mitosis. What are the differences, if

any, oberved in the process between the two?



9. Name the pathological condition when uncontrolled cell division occurs.
Watch Video Solution

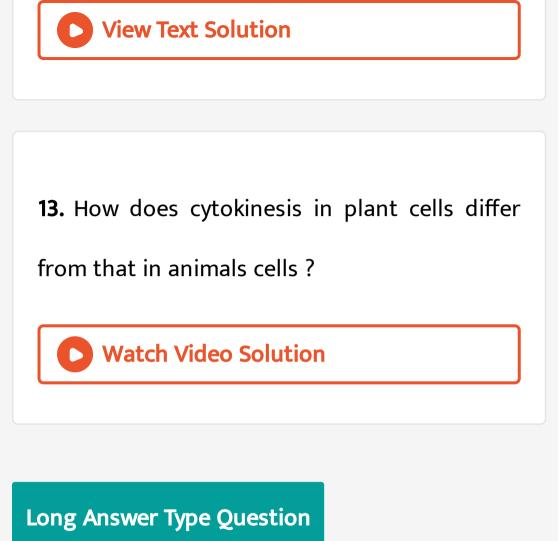
10. Two key events take place, during S-phase in animal cells, DNA replication and duplication of centriole. In which parts of the

cell there events occur?

11. Comment of the statement - meiosis enables the conservation of specific chromosome number of each species even through the process per se results in reduction of chromosome number ?

Watch Video Solution

12. Name a cell that is found arrested in diplotene stage for months and years. Comment in 2 - 3 lines how it completes cell cycle ?



1. Commect on the statement- Telophase is reverse of prophase.





2. What are the various stages of meiotic prophase - I? Enumerate the chromosomal events during each stage ?



3. Difference Between Mitosis And Meiosis

4. Write briefly note on the following

(a) Synaptonemal complex

(b) Metaphase plate

View Text Solution

5. Write briefly the significane of mitosis and

meiosis in multicellular organism



6. An organism has two pair of chromosomes (i.e., chromosome number = 4), Diagrammatically represent the chromosomal arrangement during different phase of meiosis -II

View Text Solution